## Performance you can count on

## High-Fidelity (HF<sup>®</sup>) Restriction Enzymes from New England Biolabs

For nearly 40 years, New England Biolabs has been developing innovative solutions for molecular biology applications. The respected leader in the field of restriction enzyme biology, NEB<sup>®</sup> has developed High-Fidelity (HF) Restriction Enzymes to address two short-comings of traditional restriction enzymes: buffer compatibility and star activity.

HF restriction enzymes have 100% activity in CutSmart<sup>™</sup> Buffer; singlebuffer simplicity means more straightforward and streamlined sample processing. HF enzymes also exhibit dramatically reduced star activity. Engineered with performance in mind, HF restriction enzymes are fully active under a broader range of conditions, minimizing off-target products, while offering flexibility in experimental design.

### Benefits of High-Fidelity (HF) Restriction Enzymes:

- CutSmart
  - One buffer convenience with no loss of performance
- $\star$  Reduced star activity eliminates unwanted cleavage
- Time-Saver qualified for 5–15-minute digests and flexible enough to digest overnight
- *e* Engineered for performance under a wide range of conditions
- Added performance without added cost
- Includes Purple Loading Dye for brighter, sharper bands and no UV shadow

# What does an HF Restriction Enzyme mean to you?

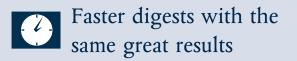
### Optimized performance for e a wide range of conditions

High-Fidelity Restriction Enzymes have been engineered by exchanging functional amino acid residues and then screening for optimum mutants that perform under a wide range of conditions. Whether you are setting up digests for 5–15 minutes or overnight, or using varying amounts of enzyme, HF enzymes ensure the performance you need.

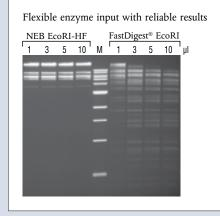
## CutSmart

## One-buffer convenience with no loss of performance

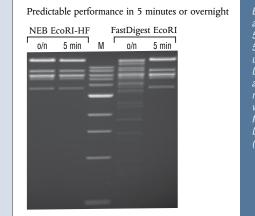
All High-Fidelity Restriction Enzymes work optimally in CutSmart Buffer, which offers the highest level of compatibility in the NEBuffer System. In fact, over 200 restriction enzymes exhibit 100% activity in CutSmart Buffer, which is the largest number of enzymes commercially available for use with a single buffer. No more checking for buffer compatability!



All HF enzymes are Time-Saver<sup>™</sup> qualified and certified to be nuclease free, giving them the power to digest DNA in 5-15 minutes and the flexibility to be used in overnight digestions. Choose the reaction time that works for you. For a complete list of Time-Saver qualified enzymes, visit www.neb.com/timesaver



coRI-HF shows no star activity in overnig set up using 1 μg o Lambda DNA. the ndicated amount buffer. Reactions we incubated overnight a 37°C. Marker M is the 1 kb DNA Ladder (NEB# N3232).







## Greater confidence in the accuracy of your results

Star activity, an intrinsic property of restriction enzymes, describes the unwanted cleavage and end-product degradation that occurs under suboptimal reaction conditions. When used with an incompatible buffer or at a high enzyme concentration, offtarget and degenerate products can be formed. HF enzymes have been engineered for reduced star activity, increasing accuracy and avoiding unwanted cleavage.

The table indicates the number of units of HF enzyme that can be used compared to the wild type before significant star activity is detected. The HF factor refers to the X-fold reduction in star activity that is achieved by choosing an HF enzyme, and clearly illustrates the flexibility that is offered by using an HF enzyme.

For full ordering information, visit www.neb.com/HF

> ★ Indicates a RE-Mix Maste Mix format is available. **\*\*** Indicates the product is no

longer available.

PRODUCT	RECOGNITION SITE	NEB #	BUFFER	MAXIMUM UNITS WITH NO STAR ACTIVITY*	HF FACTOI
AgeI-HF★	5′ A <sup>V</sup> C C G G T3′	R3552S/L	CutSmart	≥ 250	≥ 8
AgeI	3′ T G G C C A5′	R0552	1.1	32	
BamHI-HF	5′ G <sup>r</sup> G A T C C 3′	R3136S/L	CutSmart	≥ 4,000	≥ 125
BamHI	3′ C C T A G G 5′	R0136	3.1	32	
BmtI-HF BmtI	5′ G C T A G <sup>V</sup> C 3′ 3′ C G A T C G 5′	R3658	CutSmart	1,000,000	62,500
BsaI-HF	5′ G G T C T C (N) <sub>1</sub> <sup>•</sup> 3′ 3′ C C A G A G (N) <sub>5</sub> 5′	R0658 R3535S/L	CutSmart	≥ 8,000	≥ 250
BsaI BstEII-HF★	5′ G <sup>T</sup> G T N A C C 3′	R0535 R3162	CutSmart CutSmart	32 ≥ 2,000	≥ 125
BstEII	3′ C C A N T G <sub>A</sub> G 5′	R0162	3.1	16	≥ 1,000
DraIII-HF	5′ C A C N N N <sup>®</sup> G T G 3′	R3510S/L	CutSmart	≥ 2,000	
DraIII★★	3′ G T G <sub>A</sub> N N N C A C5′	R0510	3.1	2	2
EagI-HF	5′ C <sup>T</sup> G G C C G3′	R3505S/L	CutSmart	500	
EagI	3′ G C C G G C 5′	R0505	3.1	250	64
EcoRI-HF★	5′ G A A T T C 3′	R3101S/L	CutSmart	16,000	
EcoRI	3′ C T T A A G 5′	R0101	U	250	
EcoRV-HF★	5′ G A T <sup>*</sup> A T C3′	R3195S/L	CutSmart	≥ 64,000	≥ 64
EcoRV	3′ C T A <sub>s</sub> T A G5′	R0195	3.1	1,000	
HindIII-HF	5′ A <sup>V</sup> A G C T T3′	R3104S/L	CutSmart	≥ 500,000	≥ 2,000
HindIII	3′ T T C G A A5′	R0104	2.1	250	
KpnI-HF★	5′ G G T A C <sup>V</sup> C3′	R3142S/L	CutSmart	≥ 1,000,000	≥ 62,500
KpnI	3′ C <sub>4</sub> C A T G G5′	R0142	1.1	16	
MfeI-HF★	5′ C <sup>°</sup> A A T T G 3′	R3589S/L	CutSmart	≥ 500	≥ 16
MfeI	3′ G T T A A C 5′	R0589	CutSmart	32	
NcoI-HF★	5′ C <sup>V</sup> C A T G G3′	R3193S/L	CutSmart	≥ 64,000	≥ 530
NcoI	3′ G G T A C <sub>4</sub> C5′	R0193	3.1	120	
NheI-HF*	5′ G <sup>°</sup> C T A G C 3′ 3′ C G A T C G 5′	R3131S/L R0131	CutSmart 2.1	≥ 32,000 12	≥ 266
NotI-HF*	5′ G C G G C C G C 3′ 3′ C G C C G G C G 5′	R3189S/L R0189	CutSmart 3.1	≥ 64,000 4,000	≥ 16
PstI-HF PstI	5′ C T G C A <sup>*</sup> G 3′ 3′ G A C G T C 5′	R3140S/L R0140	CutSmart 3.1	4,000	33
PvuI-HF★ PvuI	5′ C G A T C G 3′ 3′ G C T A G C 5′	R3150S/L R0150	CutSmart	≥ 16,000 500	≥ 32
PvuII-HF	5′ C A G <sup>V</sup> C T G 3′	R3151S/L	CutSmart	500	32
PvuII	3′ G T C <sub>4</sub> G A C 5′	R0151	3.1	16	
SacI-HF SacI	5′ G A G C T <sup>V</sup> C3′ 3′ C <sub>A</sub> T C G A G5′	R3156S/L R0156	CutSmart	≥ 32,000 120	≥ 266
SalI-HF★	5′ G <sup>T</sup> TCGAC3′	R3138S/L	CutSmart	≥ 32,000	≥ 8,000
SalI	3′ CAGCT <sub>4</sub> G5′	R0138	3.1	4	
SbfI-HF	5′ C C T G C A <sup>T</sup> G G 3′	R3642S/L	CutSmart	250	32
SbfI	3′ G G A C G T C C 5′	R0642	CutSmart	8	
ScaI-HF★	5′ A G T A C T 3′ 3′ T C A T G A 5′	R3122S/L	CutSmart	250 4	62
Scal * * SpeI-HF	5′ A <sup>▼</sup> C T A G T3′	R0122 R3133S/L	3.1 CutSmart	≥ 8,000	≥ 16
SpeI ★	$3' T G A T C_A 5'$	R0133	CutSmart	500	250
SphI-HF	$5' G C A T G^C 3'$	R3182S/L	CutSmart	8,000	
SphI	3′ C <sub>A</sub> G T A C G 5′	R0182	2.1	32	16
SspI-HF	5′ A A T <sup>*</sup> A A T 3′	R3132S/L	CutSmart	500	
SspI	3′ T A A <sub>▲</sub> T A A 5′	R0132	U	32	125
StyI-HF	5′ C <sup>♥</sup> C W W G G 3′	R3500S/L	CutSmart	4,000	
StyI	3′ G G W W C <sub>▲</sub> C 5′	R0500	3.1	32	



# Convenience you are looking for

## Single buffer simplicity

Gone are the days of buffer compatibility analyses and sub-optimal enzyme conditions! HF restriction enzymes are all 100% active in a single buffer: CutSmart Buffer. This simplifies double digest reactions and eliminates the need for setting up sequential digests. HF enzymes share the same site specificity and cleavage efficiency as their wild-type counterparts, but offer the increased flexibility and convenience that you need in your laboratory. Whether you have 5–15 minutes or want to leave your reactions overnight, restriction enzyme digests with HF enzymes produce the same, reliable results. All of our HF enzymes are supplied with Purple Gel Loading Dye, for sharper bands and no UV shadow. Set up your digests with reaction-specific enzyme concentrations, without fear of risking product integrity to star activity. HF enzymes offer added flexibility and functionality without added cost – they're available for the same price-per-unit as the native enzyme.

HF restriction enzymes from NEB – part of the largest single buffer restriction enzyme collection



New England Biolabs currently supplies 276 restriction enzymes, > 200 of which are active in CutSmart Buffer.

## Mix it up.

For added convenience, many of NEB's HF enzymes are available in RE-Mix<sup>®</sup> Master Mix format.

Visit www.NEBREMIX.com for more details.



### USA

New England Biolabs, Inc. Telephone (978) 927-5054 Toll Free (USA Orders) 1-800-632-5227 Toll Free (USA Tech) 1-800-632-7799 Fax (978) 921-1350 e-mail info@neb.com www.neb.com

#### Canada

New England Biolabs, Ltd. Toll Free: 1-800-387-1095 info.ca@neb.com

New England Biolabs (Beijing), Ltd.

France New England Biolabs France Telephone : 0800 100 632 info.fr@neb.com

Germany & Austria New England Biolabs GmbH Free Call: 0800/246 5227 (Germany) Free Call: 00800/246 52277 (Austria) nfo.de@neb.com

## Accessibility Mobile tools for your research

Now available for the Droid<sup>™</sup> and iPhone<sup>®</sup>: NEBTools to aid in setting up your restriction enzyme digests.

### New England Biolabs Japan, Inc

info@neb-japan.com Singapore New England Biolabs, PTE. Ltd. Telephone +65 6776 0903

sales.sg@neb.com

United Kingdom

info.uk@neb.com

Telephone: +81 (0)3 5669 6191

New England Biolabs (UK), Ltd.

www.neb.com

ISO 14001 Registered

ISO 13485 Registered

Call Free: 0800 318486

China, People's Republic Telephone: 010-82378265/82378266 info@neb-china.com

## High-Fidelity (HF<sup>®</sup>) Restriction Enzymes

31897

IF<sup>®</sup>, NEB<sup>®</sup>, NEW ENGLAND BIOLABS<sup>®</sup> and RE-MIX<sup>®</sup> are s of New England Biolabs, Inc. FASTDIGEST<sup>®</sup> CUTSMART™ and TIME-SAVER™ are trademarks of New England Biolabs. Inc

DROID<sup>™</sup> is a trademark of Lucasfilm, Ltd. and its related companies

Used under license. IPHONE<sup>®</sup> is a registered trademark of Apple. Inc





5525

HF = Version 2 1 = 3/14



New england BioLabs ind